

The ThermoFlexX 48 with its maximum plate size of 900 x 1200 mm (35 x 48") is the perfect fit for the medium web segment. It's an excellent choice for ambitious label & flexible packaging printers who want their own productive imager and to remain independent whilst making plates in the shortest possible time. ThermoFlexX 48 is an ideal size to fit easily into available space with realistic costs for plate processing equipment and digital workflow. ThermoflexX 48 is the ultimate flexo plate imager combining superior quality, handling and productivity.

High quality imaging

 The new generation optical system offers superior quality thanks to a unique design using leading edge technology. The fiber laser represents todays best technology for digital imaging, offering superior quality. The robustly designed-ThermoFlexX is made using heavy duty industrial components, making high speeds possible without fluctuation and vibrations. This provides the most accurate and consistent imaging quality available today.

Ease of Use

+ The ThermoFlexX 48 can automatically load and unload plates with one touch of a button.

Low Plate Waste

+ Clever technical innovation, such as the unique vacuum slider, demonstrate our understanding that users need to save cost and time. No more taping partial plates!

Open

+ ThermoFlexX imagers excel in their choice of resolution. Any of the industry standards can be used. ThermoFlexX imagers can be integrated with any workflow or RIP that can produce 1-bit TIFF file format. Closed file formats such as LEN-files can be seamlessly converted to 1-bit TIFF. ThermoFlexX can image all digital plates, any brand, solvent, water washable or thermal processing, and is compatible with all plate making equipment.

Productivity

 The new imaging system is not only built for optimum quality, but also to combine this quality with superior speeds.
Productivity up to 6m²/h can be achieved at the standard quality of 2540dpi.





Motion Accuracy

+ The robust design is based on a modular platform with a small footprint. The imaging system is driven by linear motors with ultimate accuracy. The direct drum drive guarantees a continuous speed without fluctuations.



Laser Protection Plate

A plate flying off because of loading errors can happen on any CTP. These accidents can seriously damage the imaging unit leaving it out of operation for days as a consequence. A protection plate, installed on a separate rail system intercepts impact from a plate at any time.

Imaging Software

 The ThermoFlexX imager is controlled by a 360° rotating display. This makes the machine accessible from any side. The intuitive interface shows the job list with all parameters and a preview of the currently imaging plate. The imaging progress on the plate preview screen is clearly visible all arround the plate room.



Auto Loading

The ThermoFlexX 48 can automatically load and unload plates with one touch of a button. An innovative guidance system makes sure that even thick plates, up to 6,35 mm (0.25"), can be seamlessly mounted on the drum, all automatically.

Automatic Calibration

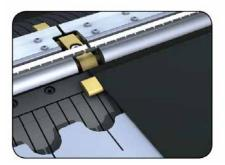
+ The new generation optical system offers superior quality thanks to a unique design using leading edge technology. Our standard autocalibration system guarantees consistency and high quality imaging.

Automatic Vacuum Slider

+ Optimum plate handling and manipulation avoids accidental damage. The vacuum slider, a unique feature of ThermoFlexX imagers, offers efficient operation for partial plates. By moving the slider to the edge of the plate the vacuum is concentrated beneath the plate, which eliminates the need for taping and film covering and still allows full speed imaging.

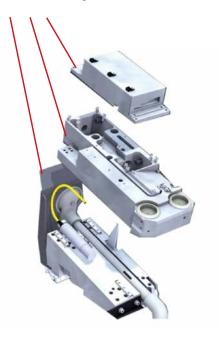






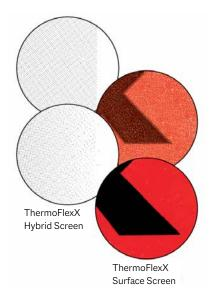
3 Component Imaging Head

+ The imaging system consists of 3 independent modules: motor, optics and laser. This flexible design allows straightforward replacement of any of the modules. It is even possible to perform optical fine tuning remotely. This makes service interventions simple and hardware upgrades effortless and straightforward.



Innovative Screening

+ ThermoFlexX screening technology offers superb highlights with a smooth transition to 0% tint value, while solids and line-work retain excellent detail.



Multi Resolution

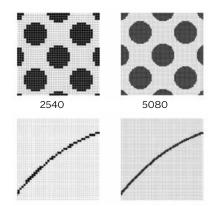
 ThermoFlexX supports all 1-bit TIFF formats from any RIP at all standard resolutions 2000, 2400, 2540, 4000, 4800, 5080 and 10.160 dpi. Closed file formats such as LEN files can be converted seamlessly to 1-bit TIFF format. In the Multiplate software, TIFF's with different resolution can be combined on one plate.

MultiPlate Preparation

HultiPlate is an intuitive interface providing amazing ease of use. 1-bit TIFF's are arranged automatically or manually and jobs of different resolutions can be combined. The status of different jobs is clearly presented. With the search and filter tool you can easily find files, even if they are stored in an archive.

High Resolution

- With 5080 dpi resolution, we push quality standards to a higher level.
 - + smaller screen dots & finer details
 - + sharper text and line-work
 - + full image contrast
 - + greater production stability through platemaking and printing



Automatic Resolution Switching

+ The optical system is based on multiple lenses. We use the most suitable lens for each resolution without compromise in quality. Changing resolution is performed automatically in the background. The possibility of combining jobs with different resolutions on one plate saves time and avoids imposition mistakes.

| Technical characteristics | ThermoFlexX 48 E | ThermoFlexX 48 S |
|---|--|--|
| Laser type | Fiber laser 1064nm | |
| Laser power | 50 W | 100 W* |
| Standard resolution ¹ | 2400 | 2400 |
| | 2540 | 2540 |
| High resolution ¹ 10.160 dpi for Security printing | 4000* 4800* | 4000* 4800* |
| | 4800 5080* | 4800 5080* |
| Productivity 2400dpi ² | 3 | 6* |
| Productivity 5080dpi ² | 1.5 | 3* |
| Image quality | at 2540 dpi: up to 1751pi | / at 5080 dpi: up to 250lpi |
| Hybrid Drum option Customised register pins Customized magnetic zones | Optional | |
| Loading table | Top loading table | |
| Clamping system | Automatic | |
| Resolution change | Automatic | |
| Focus setting | Auto focus | |
| Plate loading | Manual/ Automatic | |
| Partial Plate handling | Automatic Vacuum Slider | |
| Maximum Plate sizes (drum dimensions) | 900 x 1200mm or 35" x 48" (width: 1200 mm / circumference: 900 mm) | |
| Plate thickness | 0.73 to 6.35 mm 0.029 to 0.25" | |
| Mountable plate materials | Flexo plates and letterpress plates on polyester base Dry Films 0,2mm Digital Screens Gallus Screeny | |
| | Steel backed plates require hybrid drum option | |
| Applications | Label Folding Flexible P | Carton |
| Top & Bottom clamp space | 15mm / 0.6" | |
| Machine dimensions | Width: 2763mm / 108.8" Depth: 1322 / 52" Height: 1200mm / 47.3" | |
| Required Floor Space | 3800 x 3500 mm 150"x 138" | |
| Weight | 2500 kg/ 5512 lb | |
| Compressed Air | Min. 6 bar- free oil/condensation Compresseor not included - 0.5"connection | |
| Electrical connection | Voltage: 3x400 V (+/-5%) N, PE Frequency: 50 Hz- 60 Hz Fuse: 20A | |
| Exhaust & Filter system | External exhaust carbon filter system with carbon filter | |
| Vacuum system | External vacuum system provided | |
| Operating conditions | Humidity, max 70% Temperature 15-26° / 59-79 F/ (+/-2%) | |
| Multiplate Software Platform Specification | Windows 10 Profes 3 Ghz Quad Core (4 core 32 GE DVD ROM/ Minimum Dual 100/1000 N 1 TB ha | es with Hyperthreading) 8 RAM 1 USB port for Dongle Network Interface |
|) By default one resolution (2400 or 2540dpi) comes with the imager. Additional resolutions are optional. | | |

By default one resolution (2400 or 2540dpi) comes with the imager. Additional resolutions are optional.
Depending on plate type and quality requirements. Thicker plates are imaged 60% of the mentioned productivity.

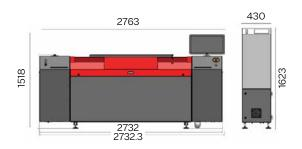
Please contact us for additional information.

 $info@xsysglobal.com \bullet www.xsysglobal.com \bullet www.thermoflexx.com\\$

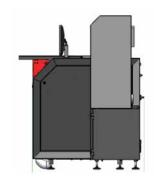
The aim of our technical documents is to inform and advise our customers. The information provided herein is correct to the best of Flint Group's knowledge. No liability for any errors, facts or opinions is accepted. Customers must satisfy themselves as to the suitability of this product for their application. No responsibility for any loss as a result of any person placing reliance on any material contained herein will be accepted. Product names followed by [®] are trademarks registered by Flint Group.

* Optional

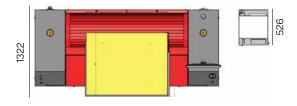
Front view







Plan view



Floor plan

